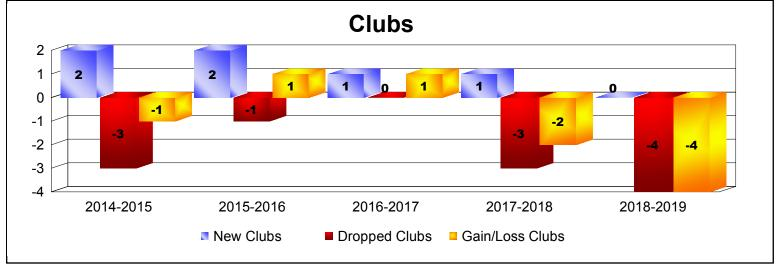
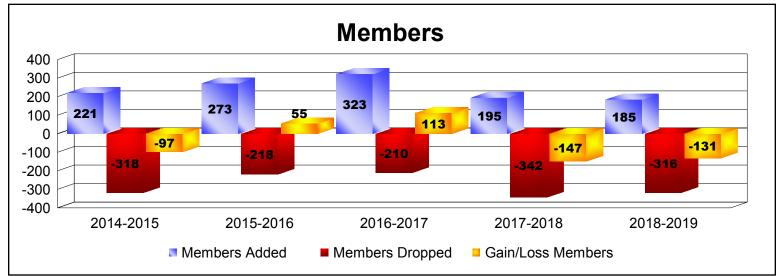
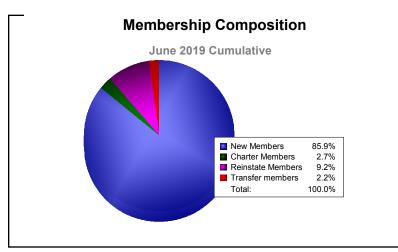
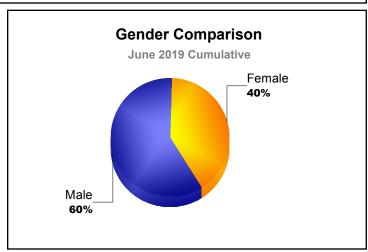
District LD 1 As of June 2019 Cumulative

Year	New Clubs	Dropped Clubs	Gain/ Loss Clubs	New Members	Charter Members	Reinstate Members	Transfer Members	Total Member Added	Total Members Dropped	Gain/ Loss Members
2014-2015	2	-3	-1	166	49	4	2	221	-318	-97
2015-2016	2	-1	1	208	56	7	2	273	-218	55
2016-2017	1	0	1	289	29	3	2	323	-210	113
2017-2018	1	-3	-2	123	36	32	4	195	-342	-147
2018-2019	0	-4	-4	159	5	17	4	185	-316	-131
Average	1	-2	-1	189	35	13	3	239	-281	-41









MBR0065 Page 1 of 1 10/3/2019 3:07:44PM